# **SET-DOL-RJ Multi Sensor**



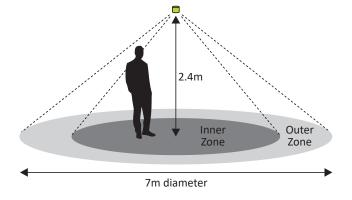


The SET-DOL-RJ is a discrete low profile, ceiling mounted Multi Sensor which combines a PIR occupancy sensor and an analogue light sensor. Specifically designed to connect into the SET-DLCM3 or SET-DLCM5 Lighting Control Modules, the sensor comes complete with a 5 metre RJ12 to RJ12 connection lead enabling rapid installation. The occupancy sensor provides a contact signal back to the LCM when movement is detected and the light level sensor reports dynamically on the ambient light level.

#### **Key Features**

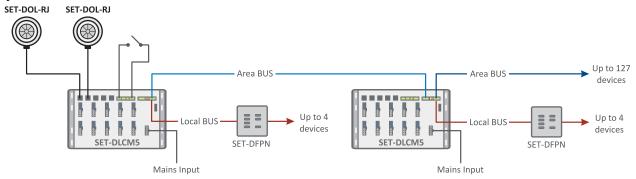
- » Combined occupancy and light level sensor.
- » Compact and discreet form factor.
- » Low Voltage SELV.
- » 5 metre RJ12 to RJ12 lead included for quick installation.
- » Dynamic analogue light level sensing.
- » Super sensitive dual pyro element detection.
- » Easy mounting in plasterboard ceilings or fibre ceiling tiles.
- » Multi-facet fresnel lens.
- » IP64 rated version for use within bathrooms.
- » Surface mounting kit available (SET-PSB).
- » Mode Lighting products are guaranteed for two years.



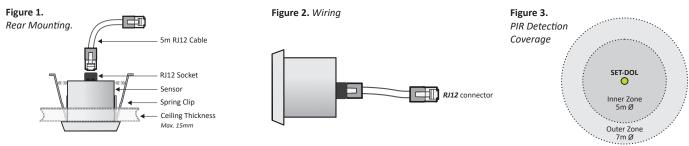




## **System Architecture**



## **Installation Diagrams**



### **Technical Data**

Inputs		
Voltage Supply	3 12v DC (Supplied by controller/LCM)	
Current Consumption	» 1mA	
Connection	» RJ12 connector	
Lead Included	>> 5 metre RJ12 to RJ12 lead (White)	
Movement Sensor		
Туре	» Passive Infra Red	
Movement Sensor Type	» Dual pyro element	
Field of View	» 360°	
Coverage	» Diameter = 2.7 x Ceiling Height (m)	
Output	» Open Collector	
<b>Light Level Sensor</b>		
Туре	» Photo Diode	
Load	3 4K7 Ohms Minimum	
Output	<b>»</b> 0-10v DC	
Lux Level	<b>»</b> 0-300 Lux	
Mechanical		
Dimensions	>> L=45mm x W=45mm x D=35mm	
Material	» White Polycarbonate	
Weight	<b>»</b> 44g	
Operating temerature	<b>»</b> 0-40°C	
IP rating	» IP 50	
Installation hole	<b>»</b> 38mm	
Mechanical Fixing	» Metal spring clip	
<b>Product Codes</b>		
SET-DOL-RJ	» Standard - For ceiling tile mount	
SET-DOL-RJ-S	» IP rated (IP64) sensor face only	
SET-DOL-RJ-FF	>> Front Fit - For fixed ceilings	

#### **Works With**

<b>Product Codes</b>	Description
SET-DLCM3	» Pluggable Lighting Control Module
SET-DLCM5	» Pluggable Lighting Control Module
SET-PSB	» Surface Mount Kit
SET-FF	>> Front Fit Kit

