
SET-PSB Surface Mount Box



energy saving controls





- » Surface Mount Adaptor for SET-PDOCH, SET-DOL and SET-ALD5.
- » Standard single gang surface mount.
- » Mode Lighting products are guaranteed for two years.

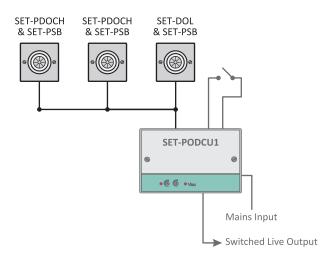


The SET-PSB is a single gang back box which allows the SET-PDOCH and SET-DOL to be surface mounted.

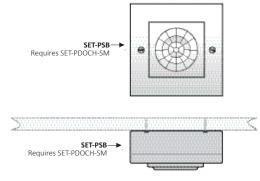




System Architecture



Installation



Technical Data

Mechanical	
Dimensions	» L=86mm x W=86mm x D=78mm
Material	> White Polycarbonate
Weight	» 100g
Operating Temperature	» 0-40°C
Product Codes	
SET-PSB	» Plastic Surface Box

Works With

Product Codes	Description	
SET-PDOCH	» Occupancy Sensor	
SET-DOL	» Occupancy and Light Level Sensor	



Mode Lighting Limited. The Maltings, 63 High Street, Ware, Hertfordshire, SG12 9AD. United Kingdom. Tel: +44 (0) 1920 462121 | Fax: +44 (0) 1920 466881 | Email: sales@modelighting.com | www.modelighting.com